

Community Center Feasibility Study

Workshop #3 May 9, 2011





City Council

City of Sammamish Park & Recreation Board

City of Sammamish Staff

Stakeholders & Users

Citizens of Sammamish

TEAM LEADER / PROJECT MANAGER

Barker Rinker Seacat Architecture

Craig Bouck, Principal in Charge, LEED AP

Keith Hayes, Consulting Principal, LEED AP

OPERATIONS & FEASIBILITY

Ballard * King & Associates

Ken Ballard, CPRP, President

AQUATIC DESIGN

Water Technology, Inc

Doug Whiteaker, Principal

CIVIL ENGINEEING

Dowl HKM

LANDSCAPE DESIGN
Site Workshop

COST ESTIMATING

Architectural Cost Consultants

Agenda:

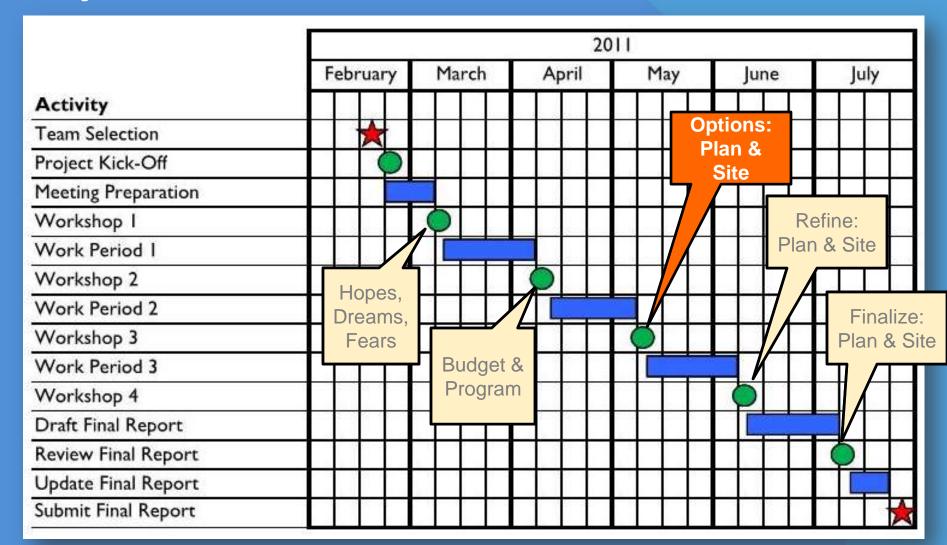
- Provide a Project Overview
- Show Program Feedback
- Present Three Site Designs and Solicit Feedback
- Present Pool Programming and Solicit Feedback

Progress to Date:

- Listened to Sammamish Hopes, Dreams and Fears
- Toured Sammamish and Visited Potential Sites
- Started Market Analysis
- Visited Area Recreation Providers
- Reviewed Demographic Data
- Reviewed Previous Study Materials
- Developed Project Cost Models
- Conducted a Program Exercise
- Met with City Planning and Development Staff
- Developed Building and Site Plans and Budgets for Three Sites



Project Schedule





Community Vision

Maintain a **small-toy**

Community Center

Mission Statement

The goal of the Sammamish Community Center is to enhance the quality of life for residents of the Sammamish Plateau area by providing an exceptional gathering place for social and recreation activities. The Center and its operation will **promote** community health and provide programming for all ages and abilities

The Center will capture the outdoor character of the Sammamish lifestyle and reflect its positive attributes and excellent quality of life. The design of the facility will provide a strong relationship between indoor and outdoor spaces and complement existing recreation amenities as much as possible.

The Sammamish Community Center will be designed for maximum flexibility and multiple uses and will be adaptable to the changing needs, interests and growth of the community. The operation of the Center must be financially feasible, affordable, and sustainable and provide outstanding service to area residents.

Input & Vision



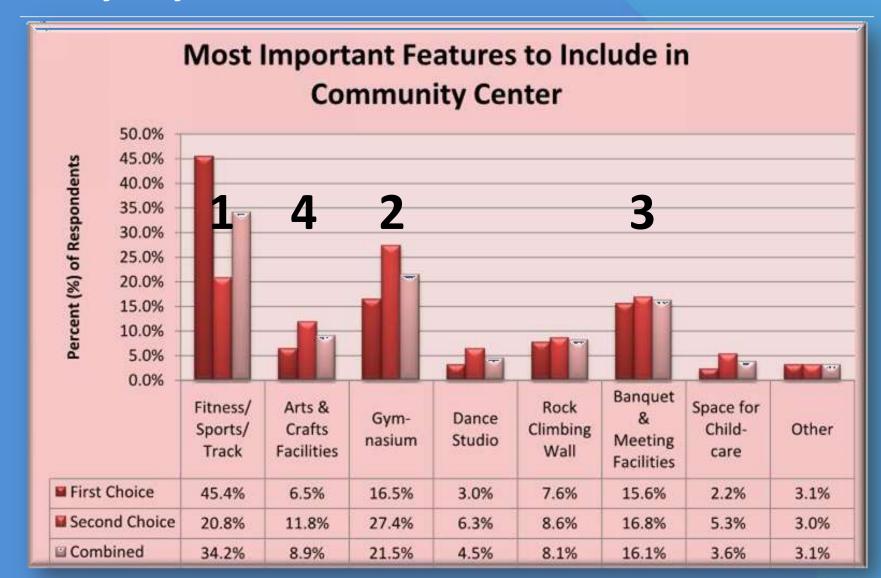


Market Analysis

- Primary Market
 - City of Sammamish
- Secondary Service Area
 - slightly larger area

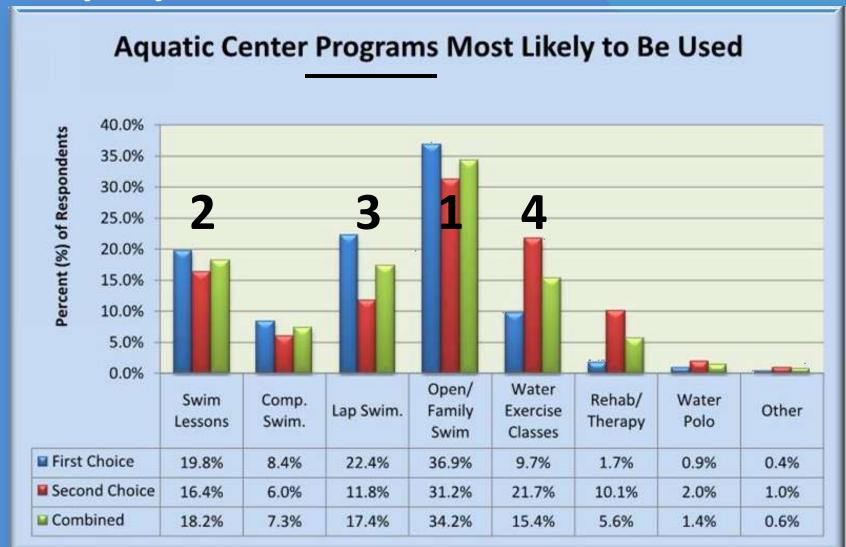


Survey Says:





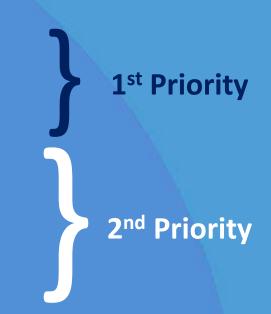
Survey Says:





Exercise Results:

- Leisure Pool
- Birthday Party Room
- 8-lane by 25-yard Lap Pool
- Gymnasium (2 HS Courts)
- Indoor Jog/ Walk Track
- Weight and Fitness Area
- Group Exercise Studio
- Adult Lounge
- Indoor Playground
- Classroom
- Community Room and Kitchen
- Child Watch
- Administration and Building Support Spaces



60,000 - 100,000+ SF options \$14M - \$30M cost



Program Refinement:

- Administration and Building Support Spaces
- \$3.7M

- Child Watch
- Adult Lounge
- Indoor Playground
- Classroom
- Community Room and Kitchen
- Gymnasium (2 HS Courts)
- Indoor Jog/ Walk Track
- Weight and Fitness Area
- Group Exercise Studio (2)
- Leisure Pool
- Birthday Party Room
- 8-lane by 25-yard Lap Pool

\$3.8M



\$8.6M



\$11.4M

98,000 SF

\$29.1M building cost







Our Activity:

C. t	
ammamish	Community
The same of the sa	Site Feedh
ritm: V-	- may 9, 2011

	Warks	Feedback		easibility Study
Criteria	Kellman	hop 3, May 9,	2011	
Location Rank sites in terms of convenience, access and adjacent uses. (1 worst, 4 best)	Site	SE 4th Site	LWSD Site	Comments
Utilization				
best utilization and ex- perience in and around				
perience) Design				
Rank sites in terms of which creates the best opportunity for spaces within the building. (1				
Spaces) Cost Rank sale				
value for investment. (1 least value, 4 most				
ng-Term Vision nk sites in terms of				
v this project pro- es your long-term ning vision for Sam- iish. (1 least favor- most favorite)				
Score Score				
		BA	RKED	ER SEACAT





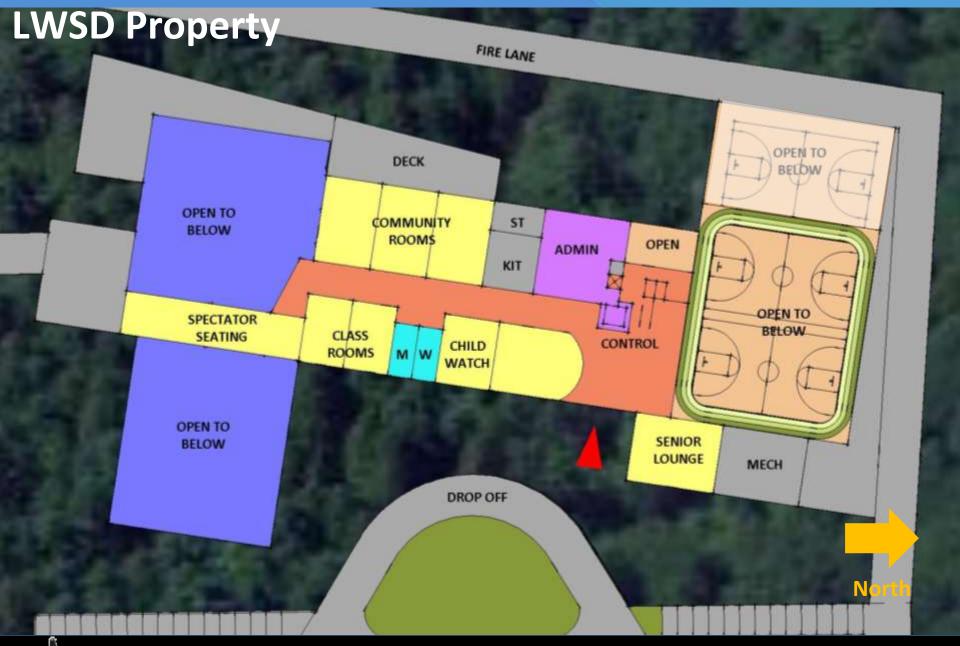




LWSD Property

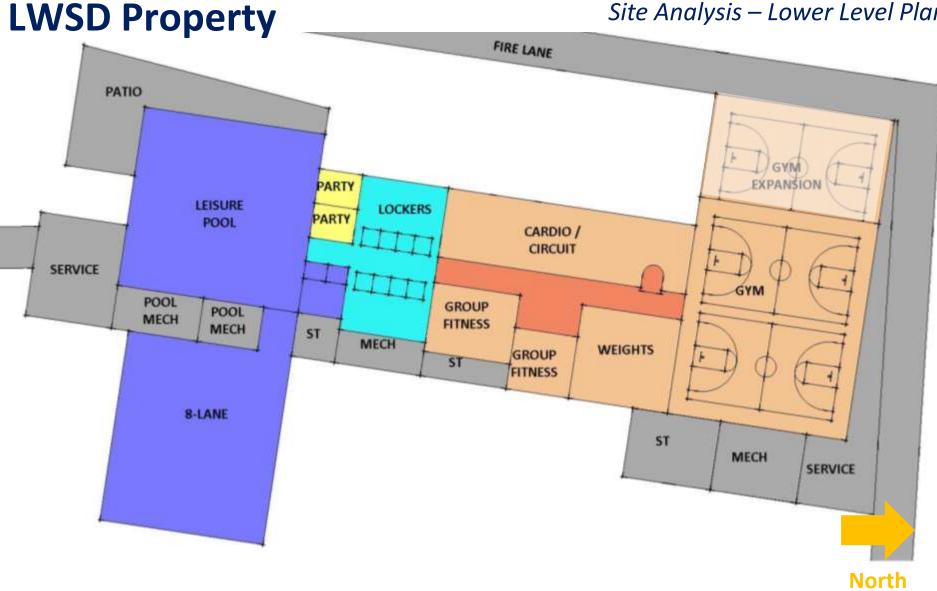








Site Analysis – Lower Level Plan









Lake Washington School District Budget

Facility Construction	
Building	\$ 29,133,686
Parking	\$ 10,847,089
Off-Site Construction*	\$5,100,000
Site Construction	\$4,202,009
Soft Costs	
Fees (Design and Expenses)	\$4,825,390
Furniture and Equipment	\$ 2,619,132
Tap Fees	\$ 500,000
Testing	\$ 150,000
Sales Tax (9.5%)	\$4,420,379
Contingency (10%)	\$5,929,768
Total	\$67,727,453

^{*}Includes design and contingency for this line item



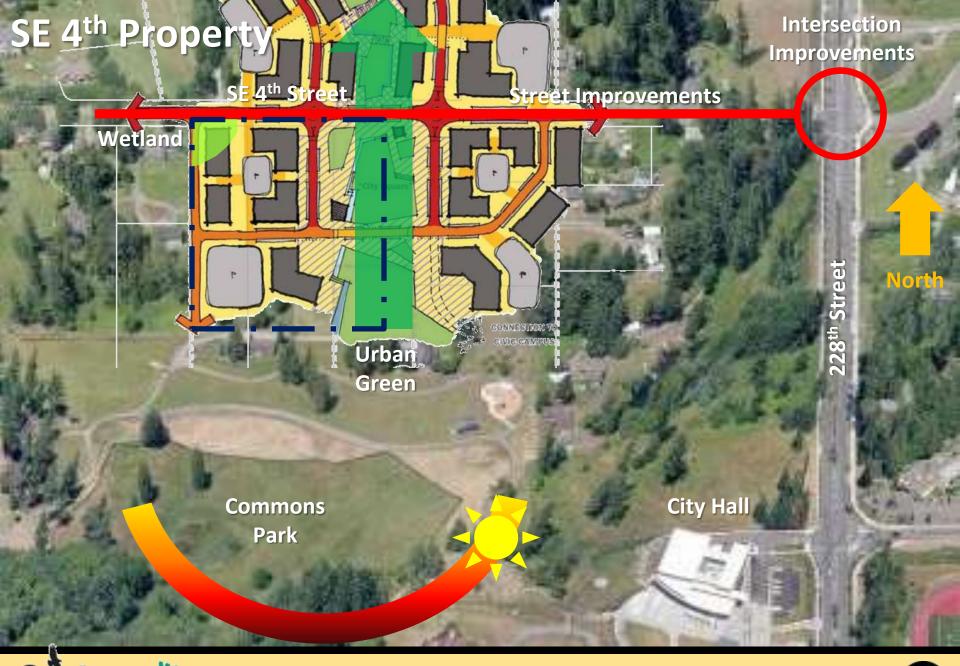
LWSD: Benefits and Challenges

Benefits

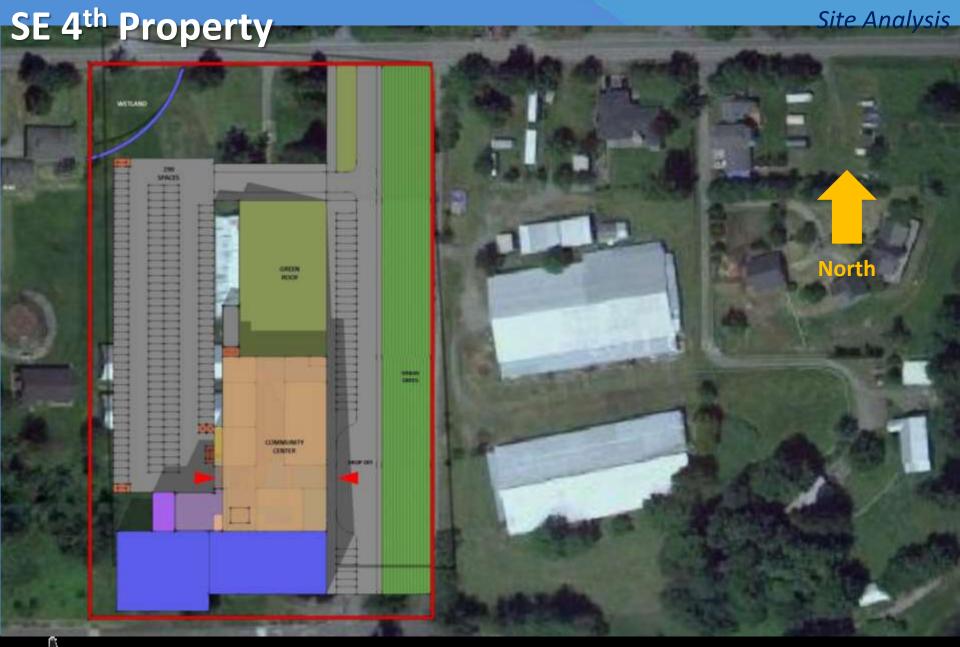
- Investment on east side of Town
 Center
- Spreads City facilities
- Access off Catholic HS Drive

Challenges

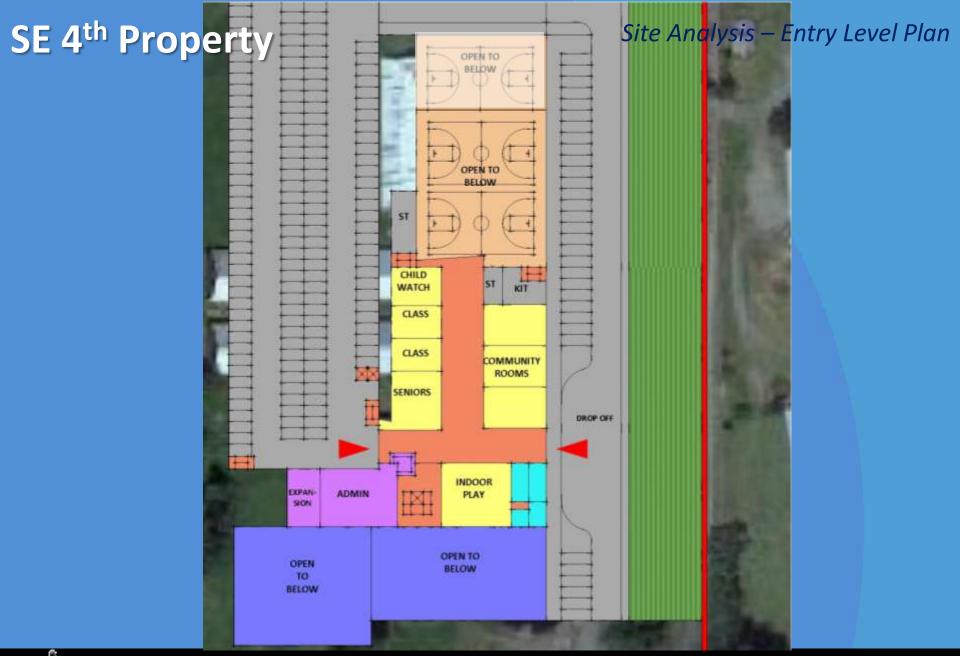
- Site is remote from other City functions
- Reduced visibility from 228th
- Higher site costs
- No connection to existing parks & trails
- Not adjacent to existing City amenities.













ST

PARTY

LEISURE

POOL

POOL MECH

8-LANE

POOL

Site Analysis – Lower Level Plan



SE 4th Property Site Analysis – Upper Level Plan OPEN TO BELOW OPEN TO BELOW TRACK WEIGHTS CARDIO / CIRCUIT OPEN TO **BELOW** ROOF **OPEN TO OPEN TO** BELOW BELOW











SE 4th Property

Facility Construction	
Building	\$ 29,133,686
Parking	\$ 10,847,089
Off-Site Construction*	\$7,120,000
Site Construction	\$2,716,669
Soft Costs	
Fees (Design and Expenses)	\$4,678,341
Furniture and Equipment	\$ 2,619,132
Tap Fees	\$500,000
Testing	\$ 150,000
Sales Tax (9.5%)	\$4,276,422
Contingency (10%)	\$5,573,034
Total	\$67,614,372

^{*}Includes design and contingency for this line item



SE 4th: Benefits and Challenges

Benefits

- Investment in new Town Center
- Spreads City facilities
- View back to City Center
- Adjacent to park, green spine
- Access off SE 4th

Challenges

- Site is remote from other City functions
- Timing of Town Center development uncertain
- Higher site costs due to road improvement
- Building plan options limited by compact nature of site and parking requirements



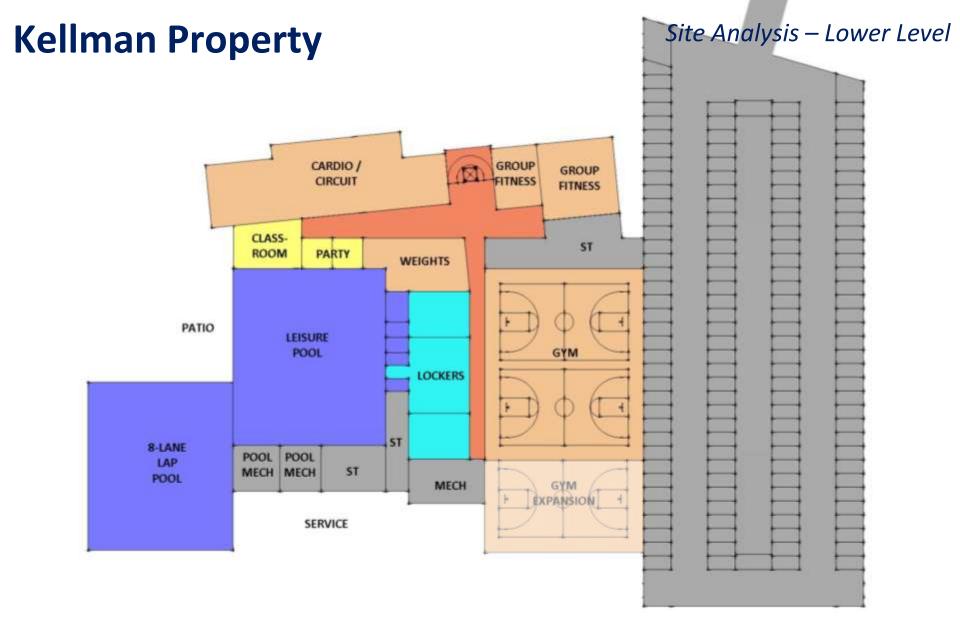
Kellman Property
















Kellman Property









Kellman Property Budget

Facility Construction	
Building	\$29,133,686
Parking	\$10,847,089
Off-Site Construction*	\$3,160,000
Site Construction	\$3,182,233
Soft Costs	
Fees (Design and Expenses)	\$4,724,432
Furniture and Equipment	\$2,619,132
Tap Fees	\$500,000
Testing	\$150,000
Sales Tax (9.5%)	\$4,538,200
Contingency (10%)	\$5,569,477
Total	\$64,424,248

^{*}Includes design and contingency for this line item



Kellman: Benefits and Challenges

Benefits

- Builds on existing City Hall campus
- Infrastructure in place
- Great views
- Adjacent to City Hall, Library
- Access off 228th
- Access to transit
- Direct connection to trails, park and Town Center plaza
- Eases existing parking problem
- Enhances Town Center amenities

Challenges

- All community functions on one site
- Increased traffic/ parking congestion
- All parking will need to be structured



Budget Summary

	LWSD	SE 4 th	Kellman
Facility Construction	Privately Owned	Privately Owned	City Owned
Building	\$ 29,133,686	\$ 29,133,686	\$29,133,686
Parking	\$ 10,847,089	\$ 10,847,089	\$10,847,089
Off-Site Construction	\$5,100,000	\$7,120,000	\$3,160,000
Site Construction	\$4,202,009	\$2,716,669	\$3,182,233
Soft Costs			1
Fees (Design and Expenses)	\$4,825,390	\$4,678,341	\$4,724,432
Furniture and Equipment	\$ 2,619,132	\$ 2,619,132	\$2,619,132
Tap Fees	\$ 500,000	\$ 500,000	\$500,000
Testing	\$ 150,000	\$ 150,000	\$150,000
Sales Tax (9.5%)	\$4,420,379	\$4,276,422	\$4,538,200
Contingency (10%)	\$5,929,768	\$5,573,034	\$5,569,477
Total	\$67,727,453	\$67,614,372	\$64,424,248
	+ \$3,303,205	+ \$3,190,124	<u> </u>



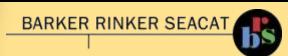
Our Activity:

Criteria		Feedback		easibility Study
	Kellman	y 3,	2011	
Location Rank sites in terms of convenience, access and adjacent	Site	SE 4th Site	LWSD Site	Comments
and adjacent uses. (1 worst, 4 best)				
Utilization Rank sites in terms of				
perience in and around				
rience) ** Dest ex-				
k sites in terms of th creates the best		+		
n the ! or spaces				
snace (1	1		1	
spaces, 4 best				
spaces, 4 best				
spaces, 4 best				
spaces, 4 best				
n the building. (1 spaces, 4 best spaces, 4 best spaces, 4 best spaces in terms of r investment. (1 be, 4 most				

BARKER RINKER SEACAT

Consider your conversations and score the sites














AQUATIC PROGRAM DESIGN WHO – WHAT – HOW – WHY





WHO- MULI-GENERATIONAL APPEAL

 A multi-generational facility offers recreation, fitness, learn to swim, wellness, competition – appeals to the youth of all ages by satisfying the needs for:

Programs
Water-tainment
Social Interaction

























WHAT IS IMPORTANT

WATER		
TECHNO	OGY, INC.	

Programming Worksheet

Body Waterslide Inner-tube, "Cannon Bowl" Waterslide Inner-tube, "Crosswater" Waterslides "Octopus" Mat Racer Waterslide Children's Waterslide Themed Play Structure Two Body-flume Waterslides Interactive Sprays and Features Large Dumping Bucket Children's Pool Interactive Spray Elements Activity Pool Net Walk Water Basketball Area Floatables	5 years 5 to 8 year		ge Groups Young Adult	Adult	Parents	Grandparents	Low	Entertainn Medium	nent Level	Very High	Low 180*
Rides & Attractions Body Waterslide Inner-tube, "Cannon Bowl" Waterslide Inner-tube, "Crosswater" Waterslides "Octopus" Mat Racer Waterslide Children's Waterslide Themed Play Structure Two Body-flume Waterslides Interactive Sprays and Features Large Dumping Bucket Children's Pool Interactive Spray Elements Activity Pool Net Walk Water Basketball Area Floatables	5 years 5 to 8 year	s Youth	Young Adult	Adult	Parents	Grandparents	Low	Medium	High	Very High	
Inner-tube, "Cannon Bowl" Waterslide Inner-tube, "Crosswater" Waterslides "Octopus" Mat Racer Waterslide Children's Waterslide Themed Play Structure Two Body-flume Waterslides Interactive Sprays and Features Large Dumping Bucket Children's Pool Interactive Spray Elements Activity Pool Net Walk Water Basketball Area Floatables											180*
Inner-tube, "Crosswater" Waterslides "Octopus" Mat Racer Waterslide Children's Waterslide Themed Play Structure Two Body-flume Waterslides Interactive Sprays and Features Large Dumping Bucket Children's Pool Interactive Spray Elements Activity Pool Net Walk Water Basketball Area Floatables											
"Octopus" Mat Racer Waterslide Children's Waterslide Themed Play Structure Two Body-flume Waterslides Interactive Sprays and Features Large Dumping Bucket Children's Pool Interactive Spray Elements Activity Pool Net Walk Water Basketball Area Floatables											
Children's Waterslide Themed Play Structure Two Body-flume Waterslides Interactive Sprays and Features Large Dumping Bucket Children's Pool Interactive Spray Elements Activity Pool Net Walk Water Basketball Area Floatables											
Themed Play Structure Two Body-flume Waterslides Interactive Sprays and Features Large Dumping Bucket Children's Pool Interactive Spray Elements Activity Pool Net Walk Water Basketball Area Floatables											
Two Body-flume Waterslides Interactive Sprays and Features Large Dumping Bucket Children's Pool Interactive Spray Elements Activity Pool Net Walk Water Basketball Area Floatables											150*
Interactive Sprays and Features Large Dumping Bucket Children's Pool Interactive Spray Elements Activity Pool Net Walk Water Basketball Area Floatables											
Large Dumping Bucket Children's Pool Interactive Spray Elements Activity Pool Net Walk Water Basketball Area Floatables											
Children's Pool Interactive Spray Elements Activity Pool Net Walk Water Basketball Area Floatables											
Interactive Spray Elements Activity Pool Net Walk Water Basketball Area Floatables											
Net Walk Water Basketball Area Floatables											125*
Net Walk Water Basketball Area Floatables											
Water Basketball Area Floatables											
Floatables											
Whirlpool											50
"Lazy" River											
Adventure Channel											
Passive Channel											
Water Sprays & Features *Festimated Hourly Canacity											

^{*}Estimated Hourly Capacity

























HOW TO MAXIMIZE USAGE

Many Aquatic Purposes and Programs

Memorable Experiences

Learn to Swim Development

Water Fitness

Social Interaction

Relaxation

Wellness & Therapy



Family Togetherness

Competition and Practice

























WHY- AQUATIC MULITPLEX COMPONENTS

 Create flexible uses for all pool elements during use periods at different times of the day.

Example: Current channel or lazy rivers can be used for Water fitness of resistive or assistive walking classes during one time of the day, mom and me water and introduction to water with a high level of social interaction and then as a recreational river to serve as watertainment at a different time of day



















WHY- AQUATIC MULTI-PLEX COMPONENTS

Multi-faceted Aquatic Elements

Water Walking

Providing Fitness
Activities

Improving Health & Wellness

Creating Social Gatherings

Teaching Life Skills

Improving Quality of Life



























BALANCE: PROGRAMS- ENTERTAINMENT -SOCIAL

Locating the correct Balance



MULITI-PURPOSE AQUATIC
DESIGN DETERMINES
SUSTAINABLE OUTCOME

























WHAT IS THE PERFECT WATER TEMPERATURE

	Lap Lanes/Competition Pool	78-82 F	
	Diving		
	Leisure Pool	84-88 F	
	Interactive Water Features		
	Slides		
	Zero Depth Entry		
	Lazy River/Current Channel		
	Water Walk		
	Therapy/Wellness Pool	88-91 F	
	Family Whirlpool	91-95 F	
•	Adult Whirlpool	103 F	-



















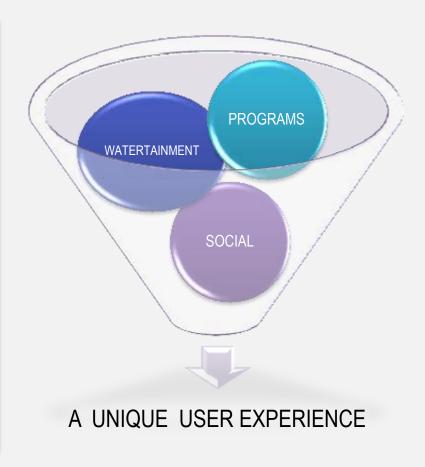




ALL AREAS OF AQUATICS

Balanced Aquatic Components

- Community Focused aquatic solutions
- Balance all facets of design
- Sustainability
 - Environmental
 - Financial
 - Social



























PROGRAM AREAS

- •AQUACISE-WATER FITNESS
- •LEARN TO SWIM
- •LAP SWIMMING
- •COMPETITION TRAINING
- •COMPETITION EVENTS

Component	Water Depths	Age Group Appeal	Desired Water Temperature
Warm Water Lap Lanes	3'6 minimum	All	84 to 86
Lazy Rivers	3'6	All	86 to 88
Plunge Pools	3'6	Children to Adults	86 to 88
Cool Water Lap Lanes	3'6 minimum	Children to Adults	79 to 82
Spring Board Diving	11'6 minimum	Children to Adults	79 to 86
Diving Towers	16' minimum	Teens to Adults	79 to 86
Activity Area •Basketball •Volley ball	3'6 to 4'8	All	79 to 88



WATER-TAINMENT

- •WATER PLAY
- •FRIENDLY COMPETITION
- •RELAXATION

Component	Water Depths	Age Group Appeal	Desired Water Temperature
Zero Depth Entry	0 to 2'	All	86 to 88
Interactive Water Sprays	0 to 4'	Toddlers to Tweens	86 to 88
Water Play Structures	0 to 4'	Children to Tweens	86 to 88
Water Slides-Timed	0 or 3'6" or 10'	Children to Adults	82 to 88
Lazy Rivers	3'6"	All	86 to 88
Activity Area •Basketball •Volley ball	3'6" to 4'6"	Tweens to Adults	86 to 88
Diving Boards	Code	Tweens to Adults	79 to 86
Floatables	3'6"	Toddlers to Teens	86 to 88
Crossing Activity	4′ 8″	Children to Teens	86 to 88
Iconic Activity	Varies	Teens to Adults	Varies

Water-tainment





Run out Flume







Lazy River

























SOCIAL


- •CONVERSATION
- •TOGETHERNESS
- •RELAXATION

Component	Water Depths	Age Group Appeal	Desired Water Temperature
Zero Depth Entry	0 – 2'	All	86 to 88
Interactive Water Sprays	0 – 4'	Toddlers-Tweens	86 to 88
Water Play Structures	04'	Children toTweens	86 to 88
Underwater Benches	3'6"	All	86 to 103
Lazy Rivers	3'6"	Tweens- Adults	86 to 88
Stair Area	0-3'6"	All	79 to 103
Pool Edge	0	All	79 to 103
Deck Lounge Area	0	All	Room Temperature
Adult Whirlpool	3'6"	Teens to Adults	103
Family Whirlpool	3'6"	Toddlers to Adults	95

Social































FACILITY TOUR CONCEPTION TO OPERATION







Individual Pools Multiple Water Temperatures Located in same room

















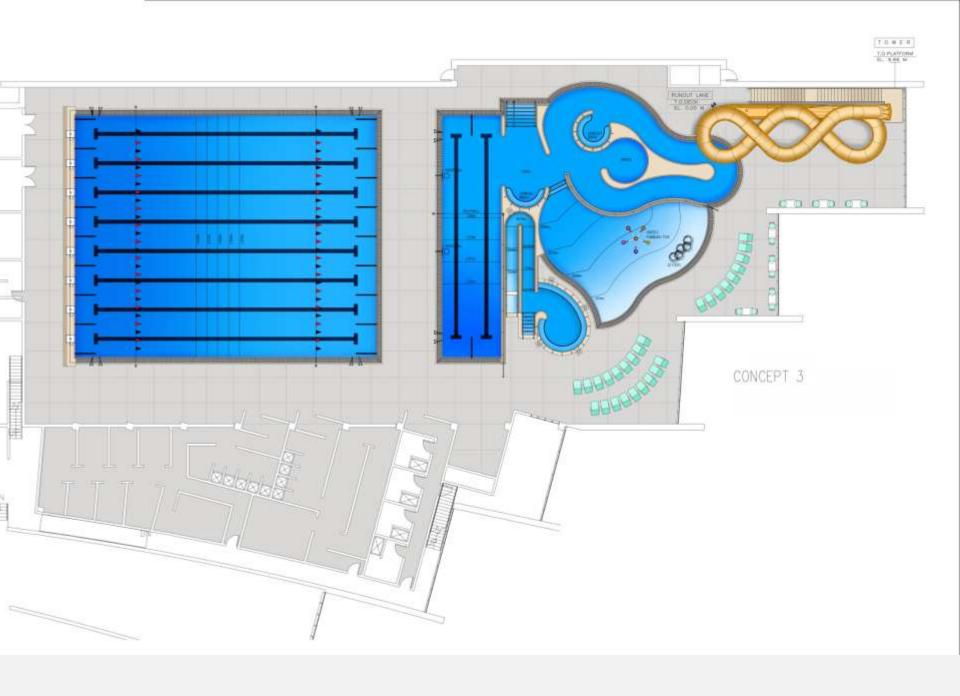


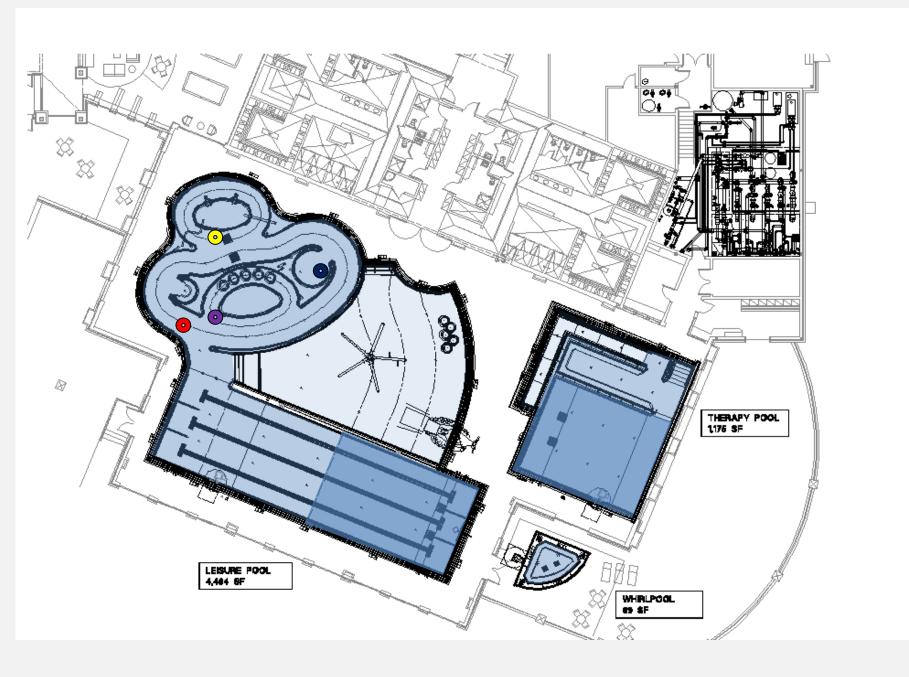


















Separated Pools Multiple Water Temperatures Located in different rooms

















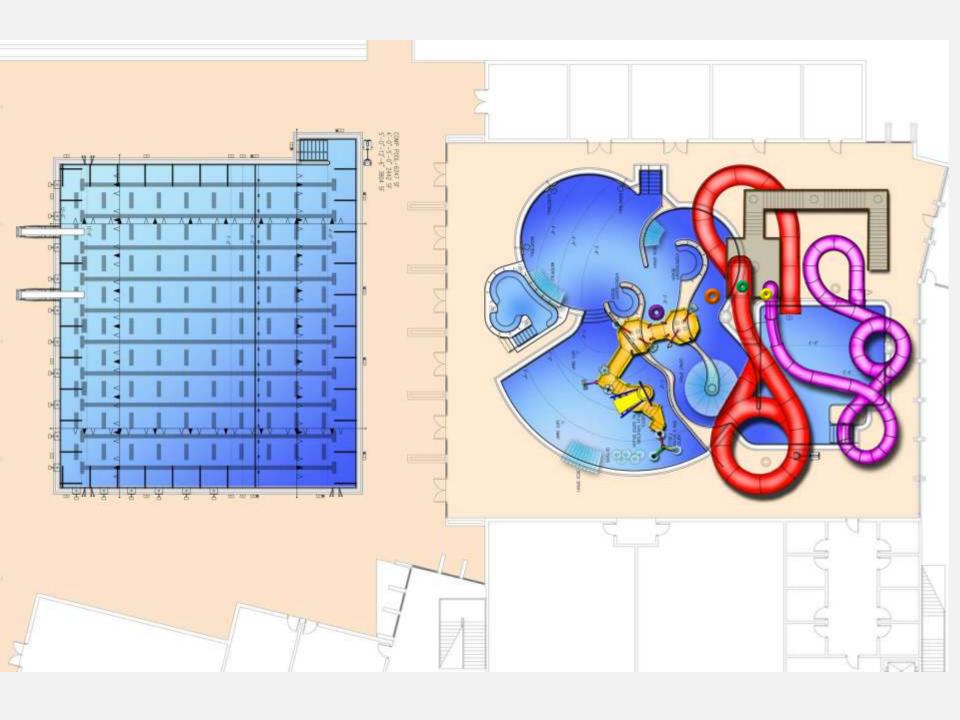










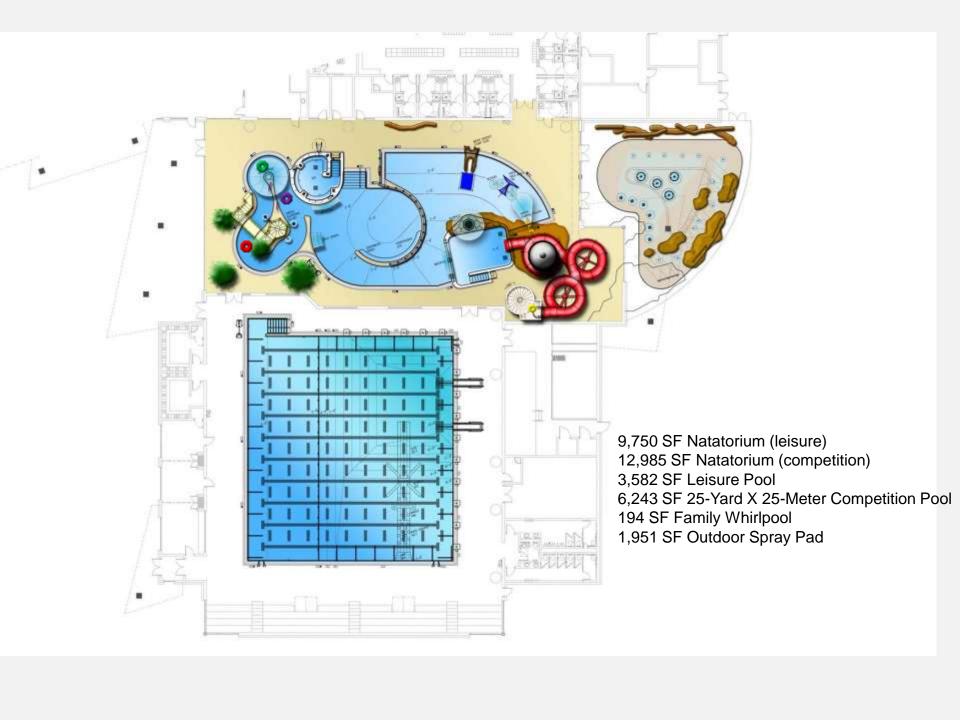














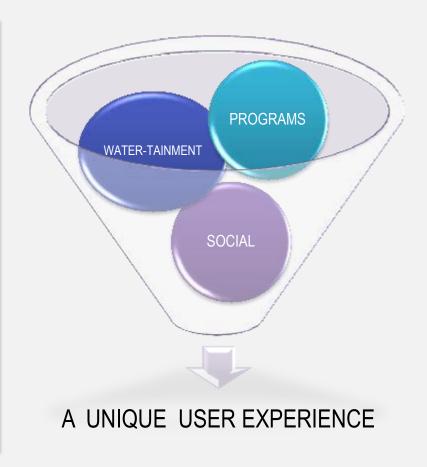




REPRESENTS OF ALL AREAS OF AQUATICS

Balanced Aquatic Components

- Community Focused aquatic solutions
- Balance all facets of design
- Sustainability
 - Environmental
 - Financial
 - Social


























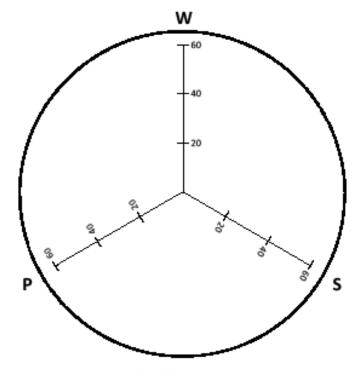


Community Center Feasibility Study

Aquatic Components Preferences Workshop #3, May 9, 2011

Rank Top 5	Feature	Cost	Revenue	Water- tainment	Program	Social
	Zero Depth Entry	Low	\$\$\$	4	2	4
	Interactive Water Sprays	Low	\$\$	8	0	2
	Water Play Structure	Mid	\$\$	9	0	1
	Water Slide	High	\$\$\$	9	0	1
	Lazy River	High	\$\$\$	3	4	3
	Activity Area	Mid	\$\$	5	3	2
	Vortex	Low	\$	8	0	2
	Crossing Activity	High	\$\$	7	0	3
	Underwater Benches	Lo	\$\$	3	2	5
	Iconic Attraction	Extreme	\$\$\$	8	0	2
	Warm Water Lap Lanes	Mid	\$\$	2	7	1
	Cool Water Lap Lanes	Mid	\$\$	1	8	1
	Springboard Diving	High	\$\$	4	4	2
	Diving Tower	Extreme	\$	1	9	0
	Adult Whirlpool	High	\$\$\$	5	0	5
	Family Whirlpool	High	\$\$\$	4	2	4
	Wellness Pool	Mid	\$\$\$	0	7	3
	Splash Pad	Mid	\$\$\$	8	0	2
	Total	-				

Group ivie	mbers:			



PREFERENCE MAP





Next Steps:

- Select Site
- Refine Facility Program
- Refine Building and Site Plan for Selected Site
- Architectural Character Options
- Detailed Aquatic Options
- Project Budgeting and Phasing Potential of Options
- Operational Analysis of Options
- Next Public Meeting June 13th



Thank You!

