### **PARK PROGRAMMING - PLAY**

# Hillside play

Integrates plays features into the hillside with a combination of natural and structured elements.

# **Play nodes**

Play features along trails that engage all age groups - can be natural, sculptural or traditional elements; creates a more exploratory sense of adventure and play.

# **Universal / Playscape**

Includes a combination of natural elements, site furnishings and play features to appeal to all ages and abilities; often a combination of plazas, play, nature, and art elements.

### Whimsical play

Play elements that inspire and create a strong sense of place, unique experience and natural wonder - can occur within a more traditional playground or as play nodes.

























### **PARK PROGRAMMING - SITE**

# **Open lawn**







**Nature trails** 






**Amphitheater** 






Disc golf





Off-leash dog park



**Paved trails** 



**Picnic shelters** 



**Pickleball courts** 



### **PARK PROGRAMMING - SITE**

### **Sensory gardens**

Engage all 5 senses through plants, pathways, textures, seating areas and playful elements.

### **Native gardens**

Native plantings create a thriving habitat with educational opportunities, including interpretive signage and small outdoor classrooms.

# **Pollinator gardens**

Sunny garden areas with flowering perennials, signage highlights the plants and benefits to the ecosystem.

#### P-Patch

Enclosed garden plots and shared garden areas for the community to use, learn from and connect with each other.





















### **PARK PROGRAMMING - SITE**

# **Interpretive education**

Information on the natural, cultural, or historical elements of the parks or the surrounding area; integrated throughout trails, overlooks, plazas or gathering areas.

### **Whimsical features**

Sculptural elements that provide a sense of discovery throughout the parks; may be along trails or set apart in the landscape.

#### **Plazas**

Provides flexible spaces for gathering, picnics, seating or small events; plazas can help define entrances, provide interest and incorporate educational or interpretive features.

### **Stormwater**

Integrated into landscape to mimic natural drainage practices.























### **BIG ROCK SOUTH - BUILDING PROGRAMMING**

### **Pool house**

Small community gatherings, meetings, classes and events.


- 15-20 people capacity
- accessible restroom



#### Residence

Small community gatherings, meetings, classes and events.

- 50-100 people capacity
- accessible restroom
- accessible commercial kitchen
- second floor storage to support events



#### **Barn - Events**

Combination of small or larger community gatherings, weddings, reunions, classes, or events. Overflow or partnership with nearby off-site parking would be needed for any larger events.

- 100-150 people capacity
- accessible restroom
- second floor storage to support events





#### **Barn - Recreation**

Open community space for gathering and flexible indoor recreation that could appeal to all ages and abilities.

- 80-100 people capacity
- accessible restroom
- optional programmed times specific for seniors, teens, school / camp programs, etc.





### Old garage

Transformed into a picnic shelter or removed to provide space for other programming depending on the options shown. Currently sits within the wetland buffer.



### **New garage**

Parks maintenance use for small equipment storage and shop area.

